Annual Report 2010-2011



# **AMD Industries Limited**

(Formerly known as AMD Metplast Ltd.)





### **OUR VISION**

To take on high growth track by establishing a strong and a supportive link in the total supply chain management of our associates.

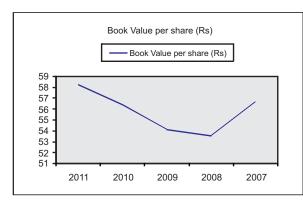
## QUALITY POLICY

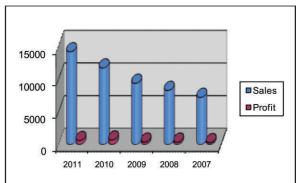
We at AMD are committed to control and improve quality, cost and delivery performance through continual improvement of the quality management. We shall increase our market share year after year through improving customer satisfaction.

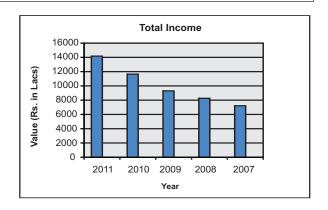
### FINANCIAL INDICATORS FOR PAST 5 YEARS

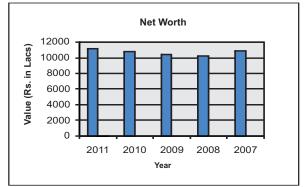
(RS. IN LACS)

PARTICULARS	PARTICULARS YEAR ENDED 31ST MARCH				
	2011	2010	2009	2008	2007
TOTAL INCOME (including closing stock)	15012.86	11822.06	9345.02	8253.19	7186.45
PBDIT	2661	2451.63	1972.48	1324.57	1176.29
PBT	777.7	1080.13	696.88	439.69	274.78
Provision for taxation					
Current	180.75	285.43	178.34	126.79	68.84
Deferred	19.7	161.45	179.18	(11.73)	(49.05)
PAT	577.32	654.39	339.35	324.63	254.99
Cash Profit <sup>^</sup>	1300.26	1215.6	820.75	704.76	617.37
Fixed Assets					
Gross Block including Capital WIP	12741.95	12044.35	8960.78	9101.17	6385.85
Net Block	9186.15	9206.32	6663.11	7105.42	4761.19
Equity Share Capital	*1916.67	*1916.67	*1916.67	*1916.67	*1916.67
Reverses & Surplus	9244	8890.91	8460.77	8345.66	8940.15
Networth	11160.67	10807.58	10377.45	10262.33	10856.82
EPS (Rs.) (Annualized)	3.01	3.41	1.77	1.69	2.63
Cash EPS (Rs.) (Annualized)	6.78	6.34	4.28	3.68	6.38
Book Value per share (Rs)	58.23	56.39	54.14	53.54	56.65
^Net of Deferred Tax Liability	* Face Value : Rs. 10/- per share				











# CORPORATE INFORMATION

### **BOARD OF DIRECTORS**

Mr. H.S. GuptaChairmanMr. Ashok GuptaManaging DirectorMr. Adit GuptaWhole time DirectorMr. Mahipal AhluwaliaIndependent DirectorMr. Seshadri RatnamIndependent DirectorMr. Prabhat KrishnaIndependent Director

### **COMPANY SECRETARY & COMPLIANCE OFFICER**

Mr. Joylin Jain (Appointed w.e.f. 14th Febuary, 2011)

### **REGISTERED OFFICE**

18, Pusa Road, 1st Floor, Karol Bagh, New Delhi-110 005 Tel.: 91-11-46830202 Fax : 91-11-28753591 Email : amdgroup@amdindustries.com Url : www.amdindustries.com

### MANUFACTURING UNITS

- 1) C-4&C-5, Site 3, Meerut Road, Indl. Area, Ghaziabad, Uttar Pradesh
- 2) SP-32, RIICO Ind. Area, Neemrana, Rajasthan

### SUBSIDIARY COMPANIES

- 1) AMD Estates & Developers Pvt. Ltd.
- 2) Prime Techno Build Pvt. Ltd.

### BANKERS

- 1) State Bank of India
- 2) Punjab National Bank
- 3) Union Bank of India
- 4) Kotak Mahindra Bank

### STATUTORY AUDITORS

Suresh & Associates, Chartered Accountants, 3A, Bigjos Tower, Netaji Subhash Place, Pitam Pura, Delhi - 110 034

### **INTERNAL AUDITORS**

B.L. Khandelwal & Co. Chartered Accountants 1, Doctor's Lane, Gole Market New Delhi-110 001

### LEGAL COUNSELS

Mr. Dinesh Kumar Gupta, Advocate C-58, Vivek Vihar, Phase - I New Delhi - 110095

### SECRETARIAL AUDITORS

M/s AGG & Associates Company Secretaries 21/16, 2nd Floor, West Patel Nagar New Delhi - 110008

### **REGISTRAR & SHARE TRANSFER AGENTS**

Bighshare Services Pvt. Ltd. E-2, Ansa Industrial Estate, Saki Vihar Road, Saki Naka, Mumbai-400 072 Tel. : +91-22-28470652 Fax: +91-22-28525207

# **CONTENTS**

/	AMD Industries Limited	Page No.	1
	Directors' Report	1	
	Report on Corporate Governance	3	
	Auditors' Certificate on Corporate Governance	8	
	Secretarial Audit Report	8	
	Statement under Section 212 of the Companies Act, 1956	9	
	Auditors' Report	10	
	Balance Sheet	12	
	Profit & Loss Account	13	
	Cash Flow Statement	24	
	Balance Sheet Abstract	25	
	AMD Industries Limited (Consolidated)	26	
	AMD Estates & Developers Pvt. Ltd.		
	Directors' Report	36	
	Auditors' Report	37	
	Balance Sheet	39	
	Profit & Loss Account	39	
	Cash Flow Statement	43	
	Balance Sheet Abstract	43	
	AMD Estates & Developers Pvt. Ltd. (Consolidated)	44	
	Prime Techno Build Pvt. Ltd.		
	Directors' report	50	
	Auditors' Report	51	
	Balance Sheet	52	
	Profit & Loss Account	52	
	Cash Flow Statement	55	
	Balance Sheet Abstract	55	
	Notice Attached in Loose Leaf Form		/



## **DIRECTORS' REPORT**

### Dear Shareholders,

Your Directors are pleased to present the 28<sup>th</sup> Annual Report together with audited accounts for the financial year ended 31<sup>st</sup> March 2011.

### **Financial Results**

The financial performance of the Company for the financial year ended 31<sup>st</sup> March, 2011 is summarized below:

Turnover & Other Income         14178.03         11691.0           Increase/(Decrease) in Closing Stock         834.83         130.0           Total         15012.86         11822.0           Profit before Interest, Depreciation & Taxation         2661.55         2451.0           Interest & Financial Charges         1163.77         821.0           Profit before Depreciation & Taxation         1497.78         1629.0           Depreciation         720.08         549.0           Profit before Tax         777.70         1080.0           Less: Provision for Tax         777.70         1080.0           Current Tax         180.75         285.0           Deferred Tax         19.70         161.0           Excess provision of Income Tax         (0.07)         (21.1)           of earlier years         (0.07)         (21.1)           Net Profit for the year / Amount available         577.32         654.4           for Appropriation         20.00         25.0           Dividend on Equity Shares         191.67         191.0           Tax on Dividend         32.57         32.5			(Rs. In Lacs)
Increase/(Decrease) in Closing Stock         834.83         130.1           Total         15012.86         11822.1           Profit before Interest, Depreciation & Taxation         2661.55         2451.1           Interest & Financial Charges         1163.77         821.1           Profit before Depreciation & Taxation         1497.78         1629.1           Depreciation         720.08         549.2           Profit before Tax         777.70         1080.1           Less: Provision for Tax         777.70         1080.1           Current Tax         180.75         285.2           Deferred Tax         19.70         161.2           Excess provision of Income Tax         (0.07)         (21.1)           of earlier years         (0.07)         (21.1)           Net Profit for the year / Amount available         577.32         654.4           for Appropriation         20.00         25.4           Dividend on Equity Shares         191.67         191.1           Tax on Dividend         32.57         32.4	Particulars		Financial Year 2009-10
Total         15012.86         11822.0           Profit before Interest, Depreciation & Taxation         2661.55         2451.0           Interest & Financial Charges         1163.77         821.9           Profit before Depreciation & Taxation         1497.78         1629.0           Depreciation         720.08         549.0           Profit before Tax         777.70         1080.0           Less: Provision for Tax         285.7         285.7           Current Tax         180.75         285.7           Deferred Tax         19.70         161.9           Excess provision of Income Tax         (0.07)         (21.1)           of earlier years         (0.07)         (21.1)           Appropriation         29.00         25.0           Dividend on Equity Shares         191.67         191.0           Tax on Dividend         32.57         32.57	Turnover & Other Income	14178.03	11691.07
Profit before Interest, Depreciation & Taxation2661.552451.1Interest & Financial Charges1163.77821.3Profit before Depreciation & Taxation1497.781629.3Depreciation720.08549.3Profit before Tax777.701080.Less: Provision for Tax777.701080.Current Tax180.75285.7Deferred Tax19.70161.7Excess provision of Income Tax(0.07)(21.1)of earlier years654.4Net Profit for the year / Amount available for Appropriation577.32654.4Appropriations:20.0025.4Dividend on Equity Shares191.67191.4Tax on Dividend32.5732.4	Increase/(Decrease) in Closing Stock	834.83	130.99
Interest & Financial Charges1163.77821.1Profit before Depreciation & Taxation1497.781629.1Depreciation720.08549.2Profit before Tax777.701080.Less: Provision for Tax777.70161.2Current Tax180.75285.2Deferred Tax19.70161.2Excess provision of Income Tax(0.07)(21.1of earlier years0.007577.32654.3Net Profit for the year / Amount available for Appropriation577.32654.3Appropriations:20.0025.3Dividend on Equity Shares191.67191.1Tax on Dividend32.5732.3	Total	15012.86	11822.06
Profit before Depreciation & Taxation1497.781629.1Depreciation1497.781629.1Depreciation720.08549.2Profit before Tax777.701080.Less: Provision for Tax777.701080.Current Tax180.75285.2Deferred Tax19.70161.2Excess provision of Income Tax(0.07)(21.1of earlier years0.07654.3Net Profit for the year / Amount available for Appropriation577.32654.3Appropriations:20.0025.3Dividend on Equity Shares191.67191.1Tax on Dividend32.5732.3	Profit before Interest, Depreciation & Taxation	2661.55	2451.63
Depreciation720.08549.1Profit before Tax777.701080.Less: Provision for Tax777.701080.Current Tax180.75285.2Deferred Tax19.70161.2Excess provision of Income Tax(0.07)(21.1of earlier years0.07654.2Net Profit for the year / Amount available for Appropriation577.32654.2Appropriations:20.0025.2Dividend on Equity Shares191.67191.1Tax on Dividend32.5732.2	Interest & Financial Charges	1163.77	821.91
Profit before Tax777.701080.Less: Provision for Tax777.701080.Current Tax180.75285.Deferred Tax19.70161.Excess provision of Income Tax(0.07)(21.1)of earlier years0.07)654.Net Profit for the year / Amount available for Appropriation577.32654.Appropriations:20.0025.Dividend on Equity Shares191.67191.Tax on Dividend32.5732.	Profit before Depreciation & Taxation	1497.78	1629.72
Less: Provision for Tax180.75Current Tax180.75Deferred Tax19.70IExcess provision of Income Tax(0.07)of earlier years(21.1)Net Profit for the year / Amount available for Appropriation577.32Appropriations:654.40General Reserve20.00Dividend on Equity Shares191.67191.0732.5732.3732.37	Depreciation	720.08	549.59
Current Tax180.75285.7Deferred Tax19.70161.7Excess provision of Income Tax of earlier years(0.07)(21.1Net Profit for the year / Amount available for Appropriation <b>577.32654.7</b> Appropriations: General Reserve20.0025.7Dividend on Equity Shares191.67191.7Tax on Dividend32.5732.7	Profit before Tax	777.70	1080.13
Deferred Tax19.70Deferred Tax19.70Excess provision of Income Tax of earlier years(0.07)Net Profit for the year / Amount available for Appropriation <b>577.32</b> Appropriations: General Reserve20.00Dividend on Equity Shares191.67191.0732.57	Less: Provision for Tax		
Excess provision of Income Tax of earlier years(0.07)(21.1)Net Profit for the year / Amount available for Appropriation577.32654.4Appropriations: General Reserve20.0025.4Dividend on Equity Shares191.67191.1Tax on Dividend32.5732.4	Current Tax	180.75	285.43
of earlier years577.32Net Profit for the year / Amount available for Appropriation577.32Appropriations:20.00General Reserve20.00Dividend on Equity Shares191.67191.32.5732.32.57	Deferred Tax	19.70	161.44
for Appropriation20.0025.General Reserve20.0025.Dividend on Equity Shares191.67191.1Tax on Dividend32.5732.3		(0.07)	(21.13)
General Reserve         20.00         25.           Dividend on Equity Shares         191.67         191.0           Tax on Dividend         32.57         32.		577.32	654.39
Dividend on Equity Shares         191.67         191.           Tax on Dividend         32.57         32.	Appropriations:		
Tax on Dividend         32.57         32.	General Reserve	20.00	25.00
	Dividend on Equity Shares	191.67	191.67
Balance Carried to Balance Sheet333.08405.	Tax on Dividend	32.57	32.57
	Balance Carried to Balance Sheet	333.08	405.15
TOTAL 577.32 654.	TOTAL	577.32	654.39

### **OPERATIONS REVIEW**

### Packaging Business:

During the year under review your Company registered a total turnover and other income of Rs. 14178.03 Lacs as compared to previous year's turnover and other income of Rs. 11691.07 Lacs an increase of 21.27%. The Company registered a Profit before Interest, Depreciation & Taxation of Rs. 2661.55 Lacs as compared to Rs 2452.63 Lacs recording a growth of 8.52% whereas Net Profit at Rs. 577.32 Lacs as compared to Rs. 654.39 Lacs the previous year, which shows decrease of 11.78%. The top line growth was possible due to the business growth in the beverage industry as a whole, however, stiff competitions and financials costs are factors behind the decrease in the profit margins. The growth in the beverage industry is expected to maintain this year with contributory benefits accruing to the packaging business of the Company like previous year.

Towards its continuous expansion plan, the Company has made its 5<sup>th</sup> PET Preform line at its works at Neemrana, Rajasthan operational in the midst of last quarter of the Financial Year 2010-11.

### Textile Business:

The market scenario for the textile industry in the country as a whole remained continuously discouraging. The Company remained on the same policy of putting on hold the Textile project.

### **Real Estate Business:**

The real estate market of the country has started picking up. Company's subsidiary AMD Estates & Developers Private Limited has entered into a collaboration agreement with VSR Infratech Private Limited, having a track record of developing commercial complex, for development of a commercial complex on commercial land situated at Gurgaon, Haryana in which Company also holds interest. The AMD Estates & Developers Pvt. Ltd. has received LOI from the Government of Haryana for the said construction.

### DIVIDEND

Your Directors are pleased to recommend a dividend of Re. 1/- per equity share of face value of Rs. 10/- each for the financial year 2010-11. The dividend, if

approved and declared at the ensuing Annual General Meeting will be paid to those shareholders whose name shall appear on the register of members of the Company as on the date of Book Closure to be notified.

### FIXED DEPOSITS

During the financial year 2010-11, your Company has not accepted any deposits from the public within the meaning of provisions of Section 58A & 58AA of the Companies Act, 1956.

### MANAGEMENT DISCUSSION AND ANALYSIS

Your Company has put in efforts to strengthen its place in terms of Country's share for providing packaging range to the soft drinks and other beverages industry by expanding its capacities at Neemrana, Rajasthan by installing a PET Preform Line and a Closure Line. The 5<sup>th</sup> PET preform line at its works at Neemrana has started commercial production during the financial year 2010-11.

Your Company continued catering to the packaging needs of Beverages Industry of the country by way of supplying packaging for carbonated soft drinks (CSD), mineral water, beer etc. Major chunk of Company's supply remained to beverages Industry which is growing at about 20% per annum and alcoholic beverages industry mainly beer which is growing at a rate of about 15% per annum. The Company is looking to new market segments such as fruit juices, milk products, edible oil etc. and other cosmetics items which is slowly moving to packaging items and your Company is capable of manufacturing of those packaging. Your Company therefore, expects development of new market segments in the years to come and making continuous efforts in that direction.

Due to adverse market scenario of Textile Industry in India, the project undertaken by the Company for setting up of integrated Textile Unit at Distt. Haridwar, Uttarakhand has continued to be kept on hold for the time being.

Since the real estate market in India has been witnessing growing trend for some time, the Company's subsidiary AMD Estates & Developers Private Limited has entered into a collaboration agreement with VSR Infratech Private Limited for the development of commercial land of the Company situated at Gurgaon, Haryana in which Company holds interest.

### INDUSTRY SECTORS

### PACKAGING

The packaging industry supplying packing solutions to beverages industry are mainly divided into two formats viz., PET Bottles and Glass Bottles.

PET Bottles are also divided into two segments such as Plastic Closures and PET Preforms. Plastic Closures are mainly used in CSD PET Bottles for beverages, mineral water and juices. The requirements of closures with respect to design and quality depend upon the need of the end-user. PET Bottles required by the Beverages Industry are being manufactured & supplied by the Packaging Industry in Preform shapes and being blown-up at the time of filling beverages. Various other end-users have also started using plastic bottles as packaging medium. The usage of PET Bottles shows an increasing trend in products like edible oil, personal care products, pharmaceuticals and confectioneries. The usage of PET Bottles in Alcoholic Beverages Industry is also on the rise.

Glass bottles used as a packaging item requires crown caps as closure. Your Company manufactures Crown Caps which are mainly used as metallic closures for various edible items packed in glass bottles e.g. Carbonated Soft Drinks, Beer, Juices, Sauces, Ready-to-drink Milk products etc.

### REAL ESTATE

The Real Estate market is mainly divided into two zone one is the residential and the other is commercial. Your company possesses interest in Commercial land.

### OUTLOOK

### PACKAGING

The Overall Beverage Packaging Industry is growing at over 20% per annum. The continued trend of shifting customer base from glass bottles to PET Bottles is being seen in a positive note.

### Segment Wise/ Product Wise Review

#### **CROWNS CAPS**

The use of glass bottles has been increasing by 10-11% but the use of Returnable Glass Bottle (RCB) has been seen in reducing trends. Due to which crown market has been recording a sharp negative growth as a packaging item. In order to offset this, your Company is making vigorous efforts to explore the export market.



This has recorded in the export sales increase from Rs. 11 Crores to Rs. 18.50 Crores. Efforts are being continued to increase the share of exports further.

However, AMD remained one of the dominant players in the crown caps market having 15% market share during the year under review.

### PLASTIC CLOSURES

The plastic closure market has been continuously getting its momentum due to increased usage of PET Bottles. The organized market is still dominated by the CSD but it is expected that other usage will also form significant share of the over all market.

The production at Neemrana, Rajasthan plant has increased only by 32.50 % during the financial year which is not as per expectation. This was because of late installation of plant in 09-10. However in coming year management expects to achieve the production level upto installed capacity thereat. The demand of plastic closures will increase in segments where PET Bottles are gaining foothold as packaging media like water, juices, edible oil etc.

### PET PREFORMS

With the expansion of putting up of one line of Preform the Company's market share in PET preform market has also increased. The packaging Industry in PET segment has been growing by over 15-20%.

### **Risk and Concerns**

### PACKAGING

Increase in raw material cost and pressure on margins have a bearing on the profitability of packaging industry in totality. The Company is likely to be affected by change in governmental policies related to usage of end products.

However, the Company has established itself as quality supplier to its clients and is accepted as reliable player in the industry thereby not only retaining its base but increasing it as well.

### Adequacy of Internal Control Systems

The Company has adequate internal control system commensurate with the size of the company. The Company has appointed M/s B.L. Khandelwal & Co., Chartered Accountants, as the Internal Auditor of the Company to carry out the internal audit of the activities of all the divisions of the Company at regular intervals. Their audit reports along with action taken reports thereon are reviewed by the Audit Committee of Directors.

### Material Development in Terms of Human Resources

Human Resources are considered to be a form of capital and wealth of the Company. It has been the focus of the management to improve and expand the contribution of its human resources towards attainment of organizational goals and values. The growth of the Company and improvement in the systems has been sustained by the active involvement of the employees with the Management. The technical expertise of the Management has been shared with the employees at the works, which keeps them motivated to meet and surpass the set targets.

#### **Cautionary Statement**

Statement in the Management Discussion & Analysis, describing the Company's objectives, projections and estimates are forward looking statements and progressive within the meaning of applicable laws and regulations.

Actual results may vary from those expressed or implied, depending upon the economic conditions, Government policies and other incidental factors.

### DIRECTORS

Mr. Sheshadri Ratnam, Independent Director of the Company retires by rotation and being eligible offers himself for re-appointment at the ensuing Annual General Meeting.

Mr. Adit Gupta, Whole-Time Director of the Company retires by rotation and being eligible offers himself for re-appointment at the ensuing Annual General Meeting.

### DIRECTORS' RESPONSIBILITY STATEMENT

Pursuant to the requirement under Section 217 (2AA) of the Companies (Amendment) Act, 2000, with respect to Directors responsibility statement, it is hereby confirmed that:

- A. In the preparation of Annual Accounts for the financial year 2010-11, the applicable Accounting Standards have been followed along with proper explanations relating to material departures, if any, and that there are no material discrepancies;
- B. The Directors have selected such Accounting Policies and applied them consistently and made prudent judgments & estimates that are reasonable

so as to give a true and fair view of the State of Affairs of the Company as at  $31^{st}$  March, 2011 and the Profit & Loss A/c of the Company for the accounting year ended on that date;

- C. The Directors have taken proper & sufficient care for the maintenance of adequate accounting records in accordance with the provisions of The Companies Act, 1956, for safeguarding the assets of the Company and for preventing & detecting the fraud and other irregularities;
- D. The Directors have prepared the Annual Accounts for the financial year 2010-11, on "going concern basis".

### CORPORATE GOVERNANCE REPORT

Your Company reaffirms its commitment to the good corporate governance practices. A detailed report on the Corporate Governance as required pursuant to Clause 49 of the Listing Agreement forms part of the Annual Report. Certificate from the Auditors of the Company, confirming compliance of conditions of Corporate Governance as stipulated under the Clause 49, is annexed to this Report.

### AUDITORS

The Statutory Auditors of the Company M/s. Suresh & Associates, Chartered Accountants, retire at the ensuing Annual General Meeting and have confirmed their eligibility and willingness to accept office of Statutory Auditors, if reappointed. The Audit Committee and the Board of Directors recommend to the shareholders for their approval the appointment of M/s. Suresh & Associates as the Statutory Auditors of the Company for the financial year 2011-12.

### SUBSIDIARY COMPANIES & CONSOLIDATED GROUP RESULTS:

The statement & particulars relating to the company's subsidiaries, AMD Estates & Developers Pvt. Ltd. and Prime Techno Build Private Limited pursuant to section 212 of the Companies Act 1956 are attached to this report as an annexure.

As required under the current listing norms, Consolidated Financial Statements are being published in the current year's Annual Report.

# ENERGY CONSERVATION, TECHNOLOGY ABSORPTION & FOREIGN EXCHANGE

### A. Conservation of Energy

Energy conservation, wherever possible, is being implemented. However, continuous efforts to conserve and optimize the use of energy through improved operational methods and other means have always been the endeavour of the Company to implement.

### B. Technology Absorption

The Company believes that technological obsolescence is practical reality. Our research and development activities will help us gear for future opportunities. We invest and encourage continuous innovation.

### C. Foreign Exchange Earning & Outgo

Company has been continuously making efforts to increase its export. During the year under consideration, the Company has used Foreign Exchange equivalent to Rs. 4536.00 Lacs (previous year Rs 4892.65 Lacs) and earned Foreign Exchange equivalent to Rs. 1849.50 Lacs (previous year Rs. 1099.67 Lacs).

### PARTICULARS OF EMPLOYEES

None of the employees of the Company was in receipt of the such remuneration during the financial year 2010-11 which requires to be disclosed in this report under Section 217 (2A) of the Companies Act, 1956 read with Companies (Particulars of Employees) Rules, 1975 as amended uptodate.

### ACKNOWLEDGEMENT

Your Directors take this opportunity to express its sincere appreciation of the cooperation and support extended by the Shareholders, Bankers, Financial Institutions, Government Departments, Regulatory Bodies, Customers and other Business Constituents during the year under review.

Your Directors wish to place on record their appreciation for the committed services of the executives, staff and workers of the Company.

For and on behalf of the Board of Directors of AMD Industries Ltd.

Place: New Delhi Date: 27th May, 2011 Harswarup Gupta (Chairman)



# **REPORT ON CORPORATE GOVERNANCE**

Pursuant to Clause 49 of the Listing Agreement, Report on Corporate Governance is attached and forms part of the Directors Report.

### 1. Company's Philosophy on Code of Corporate Governance

Corporate Governance is an integral part of values, ethics and best business practices followed by the Company. It envisages attainment of highest levels of transparency, accountability and equity in all facets of its operations and in all its interactions with its stakeholders, including shareholders, employees, lenders and the Government. The core values of the Company are:

- > Commitment to excellence and customer satisfaction.
- > Maximizing long term shareholders worth.
- > Socially valued enterprise and
- > Caring for people and environment.

### 2. Board of Directors

The Board of Directors of the Company comprised of six Directors out of which there are three Promoter Directors and three Independent Directors. Composition of the Board and category of Directors are as follows:

### I Composition of the Board

S.No.	Name of Director	Designation	Category
1.	Mr. Harswarup Gupta	Chairman	Executive Director
2.	Mr. Ashok Gupta	Managing Director	Executive Director
3.	Mr. Adit Gupta	Wholetime Director	Executive Director
4.	Mr. Mahipal Ahluwalia	Independent Director	Non-Executive Director
5.	Mr. Seshadri Ratnam	Independent Director	Non-Executive Director
6.	Mr. Prabhat Krishna	Independent Director	Non-Executive Director

II Attendance of Directors at Board Meetings, last Annual General Meeting and number of other Directorships and Chairmanships/Memberships of Committees of each Director in various companies.

Name of Director	Attendance of meetings during 2010-11		Number of other Directorships in other Public Companies as on 31.3.2011	Number of Memberships/ Chairmanships of Committees of other Companies
	Board Meetings	Last AGM	No	
Mr. Harswarup Gupta	3	Yes	1	Nil
Mr. Ashok Gupta	3	Yes	1	Nil
Mr. Adit Gupta	5	Yes	1	Nil
Mr. Mahipal Ahluwalia	5	Yes	0	Nil
Mr. Seshadri Ratnam	4	Yes	0	Nil
Mr. Prabhat Krishna	5	Yes	1	Nil

### III Details of the meetings of the Board of Directors of the Company held during 2010-11.

S.No.	Date of Board Meeting	Total Strength of Board	No. of Directors Present at the Meeting
1.	25-05-2010	6	6
2.	28-07-2010	6	5
3.	29-10-2010	6	4
4.	01-02-2011	6	6
5.	18-03-2011	6	4

### IV. Code of Conduct

The "Code of Conduct" is already circulated and posted on the Company's website. The persons concerned have given their declarations for compliance with the code for the financial year ended 31° March, 2011.

### 2. Audit Committee

Pursuant to terms of reference as prescribed under Clause 49 and Section 292A of the Companies Act, 1956, the Audit Committee of the Company has been duly constituted. The terms of reference, *inter alia*, include the Company's financial reporting process, disclosures of all the information to ensure that the financial statements are correct, sufficient and credible, reviewing annual and quarterly statement before submission to the Board and reviewing the adequacy of internal control systems with the management, the external and the internal Auditor.

The Audit committee reviews with management and also with the statutory and internal auditors, all aspects of the financial results, effectiveness of internal audit / processes, taxation matters and other key areas. The audit committee also recommends the appointments and remuneration of the internal auditors and statutory auditors to the Board considering independence and effectiveness.

### I. Composition of Audit Committee

S.No.	Name of Member	Designation in Committee	Designation in Company
1.	Mr. S. Ratnam	Chairman	Independent director
2.	Mr. Mahipal Ahluwalia	Member	Independent director
3.	Mr. Adit Gupta	Member	Whole time Director
4.	Mr. Prabhat Krishna	Member	Independent Director



### II Details of Audit Committee meetings

S.No.	Date of the Meeting	Total Strength of the Committee	No. of Members present
1.	25-05-2010	4	4
2.	28-07-2010	4	4
3.	29-10-2010	4	4
4.	01-02-2011	4	4

### 4. Remuneration Committee:

#### I. Terms of reference of the Remuneration Committee

- 1. The committee shall consider, discuss and recommend to the Board of Directors the remuneration payable to Directors of the Company.
- 2. The Committee shall have a power to review the remuneration payable to Directors of the Company as and when considered necessary in line with financial health of the Company vis-à-vis contribution made by them.
- 3. To perform or dispose of such other acts or obligations as may be referred or directed to it by the Board of Director of the Company.

#### II. Details of Composition of Remuneration Committee

1	Designation in Company				
1	ndependent Director				
	ndependent Director				
	ndependent Director				
1	ndependent Director				
Designation in Committee           Chairman           Member           Member	Designation in Committee         I           Chairman         I           Member         I				

### III. Meeting and attendance in the Remuneration Committee Meeting during the year

S.No.	Date of the Meeting	Total Strength of the Committee	No. of Members present
1	18-03-2011	3	2

### IV. Remuneration Policy

The remuneration policy of the Company subject to Section 198, 310 and the provisions of Schedule XIII of the Companies Act, 1956, is based on the rewarding criteria where by each of the Director's remuneration is determined according to its performance and contribution in the growth and financial performance of the Company. The present industrial trends and precedence are also considered while determining the Remuneration.

#### V. Following are the details of remuneration payable

Remuneration paid to Managing / Executive / Wholetime Director of the Company are being paid as per terms of their appointments, the detail of remuneration payable is stated herein below:

S.No.	Name	Designation	Salaries & Allowance (Rs. In Lacs )	Other Benefits (Rs. In Lacs )	Total (Rs. In Lacs )
1.	Mr. Ashok Gupta	Managing Director	42.80	5.15	47.95
2.	Mr. Harswarup Gupta	Chairman	41.25	6.70	47.95
3.	Mr. Adit Gupta	Wholetime Director	39.00	8.90	47.90

The Independent Directors are being paid a sitting fee of Rs. 15,000/- for attending each Board and Committee Meetings thereof. Sitting fees paid to the Independent Directors during the financial year 2010-11 is detailed below:

S.No.	Name of the Independent Director	Sitting fees paid(Rs. In Lacs)
1.	Mr. M.P. Ahluwalia	0.75
2.	Mr. S. Ratnam	0.60
3.	Mr. Prabhat Krishna	0.75

### 5. Shareholders / Investors Grievances Committee

#### I. Details of Composition of Shareholders / Investors Grievance Committee

S.No	Name of Member	Designation in Committee	Designation in Company
1.	Mr. M. P. Ahluwalia	Chairman	Independent Director
2.	Mr. Ashok Gupta	Member	Managing Director
3.	Mr. Seshadri Ratnam	Member	Independent Director
4.	Mr. Prabhat Krishna	Member	Independent Director

### II. The name of Compliance Officer:

Sh. Joylin Jain, Company Secretary of the Company is the Compliance Officer.

III. Number of Shareholders complaints received during the financial year 2010-11.

Category	Complaints Received	Numbers of Complaints Resolved	Complaints Pending
Non receipt of Annual Report	1	1	NIL
Non Receipt of Credit	0	0	NIL
Non receipt of Dividend Warrant	4	4	NIL
Total	5	5	NIL

### 6. Management Committee

For transactions of routine business nature requiring the approval of the Board, the Board of Directors constituted a Committee under nomenclature, "Management Committee" to have speedy approval system. The following members of the Board have been nominated as the Chairman/Member of the said Committee.

- 1. Mr. Harswarup Gupta Chairman
- 2. Mr. Ashok Gupta Member
- 3. Mr. Adit Gupta Member

The Committee shall meet as and when some business of routine nature is required to be approved. Mr. Joylin Jain shall act as Secretary to the Committee.



### 7. General Body Meetings

I. Details of last three Annual General Meetings

Date of Meeting	Place	Time	Details of Special Resolution Passed therein
26-10-2008	Daffodils Hotels, Tania Farms Complex, Chatterpur Mandir Road, Satbari Village, New Delhi- 30	10.30 AM	Nil
23-10-2009	Daffodils Hotels, Tania Farms Complex, Chatterpur Mandir Road, Satbari Village,	10.30 AM	<ol> <li>Re-appointment of Mr. Ashok Gupta, Managing Director of the Company for a further period of 3 years</li> </ol>
	New Delhi- 30		<ol> <li>Re-appointment of Mr. Harswarup Gupta, Executive Chairman of the Company for a further period of 3 years</li> </ol>
			3 Re-appointment of Mr. Adit Gupta as Whole Time Director of the Company for a further period of 3 years
			<ol> <li>Appointment of Ms. Vidhi Gupta as Manager – Business Development u/s 314(1) of the Act.</li> </ol>
24-10-2010	Daffodils Hotels, Tania Farms Complex, Chatterpur Mandir Road, Satbari Village, New Delhi- 30	10.30 AM	Nil

### II. Postal Ballot

Date of Declaration of result of Postal Ballot	Details of Resolution passed through Postal Ballot	Passed with % age voting majority	Votes in favour of the resolution	Votes in against of the resolution	votes rejected
30-07-2010	Alteration in Main objects in Memorandum of Association of the Company	93.53%	130 (12150375 equity shares)	09 (6218 equity shares)	06 (450 equity shares)

III Mr. Amar Gopal Gambhir, Practicisng Company Secretary conducted the Postal Ballot exercise.

### IV. Procedure of Postal

Postal Ballot Exercise was conducted in accordance with the procedure as provided under the provisions of Section 192A of Companies Act, 1956 read with the Rules of Companies (Passing of the Resolution by Postal Ballot) Rules, 2001

### 8. Disclosures

a. Related party transactions have been suitably disclosed in the Notes to the Accounts in compliance to Accounting Standards issued by the Institute of Chartered Accountants of India. However, there are no materially significant related party transactions which have potential conflict with the interests of the Company at large.

b. During the last three financial years there was no penalty, restrictions of any kind and of any nature, has been imposed by the SEBI, Stock Exchange or any other Statutory Body relating to Capital Market.

- c. Whistle Blower Policy: However, there is no specific Whistle Blower Policy laid down in the organization, but the Management always encourages the Employees of the Company, to detect any actual or suspected fraud, unethical behavior, and be notified the same to the management for its suitable resolution/rectification. There was no incidence highlighted during the financial year 2010-11 within the framework of such encouragement.
- d. Following are the Details of Compliance of Mandatory and Non Mandatory Requirements of Corporate Governance:

### I. Mandatory Requirement

The Company is fully compliant with the applicable mandatory requirements of the revised Clause 49 which are listed below:

	Particulars	Clause of Listing agreement	Compliance StatusYes/No
I.	Board of Directors	491	
	(A) Composition of Board	49(IA)	Yes
	(B) Non-executive Directors' compensation & disclosures	49 (IB)	Yes
	(C) Other provisions as to Board and Committees	49 (IC)	Yes
	(D) Code of Conduct	49 (ID)	Yes
П.	Audit Committee	49 (II)	
	(A) Qualified & Independent Audit Committee	49 (IIA)	Yes
	(B) Meeting of Audit Committee	49 (IIC)	Yes
	(C) Powers of Audit Committee	49 (IIB)	Yes
	(D) Role of Audit Committee	49 II(D)	Yes
	(E) Review of Information by Audit Committee	49 (IIE)	Yes
III.	Subsidiary Companies	49 (III)	Yes
IV.	Disclosures	49 (IV)	
	(A) Basis of related party transactions	49 (IVA)	Yes
	(B) Disclosures of accounting treatment	49 (IV B)	Yes
	(C) Board Disclosures – Risk Management	49 (IV C)	Yes
	(D) Proceeds from public issues, rights issues, preferential issues etc.	49 (IV D)	N.A
	(E) Remuneration of Directors	49 (IV E)	Yes
	(F) Management	49 (IV F)	Yes
	(G) Shareholders	49 (IV G)	Yes
V.	CEO/CFO Certification	49 (V)	Yes
VI.	Report on Corporate Governance	49 (VI)	Yes
VII.	Compliance	49 (VII)	Yes

II. Non-Mandatory Requirement

1. Pursuant to provisions of Schedule XIII of the Companies Act, 1956, the Company has constituted a Remuneration Committee which is a non mandatory requirement under the Clause 49 of the Listing Agreement.



### Profile of Directors

### Mr. H. S. Gupta

Aged about 82 years is one of the founder promoters and Directors of the company. He has been associated with the packaging industry for more than 50 years. He started his new glass bottles trading business in Calcutta in the year 1958 in name and style of Ashoka Sales Agency. He is the Executive Chairman of the Company. Mr. Harswarup Gupta is also running a charitable trust viz. **Shakuntala Gupta Trust** which is established for philanthropic activities. The Trust runs a high school at Village Kakore, Distt. Bulandshahar, Uttar Pradesh.

### Mr. Ashok Gupta

Aged about 58 years is son of Shri Harswarup Gupta and Managing Director of AMD Industries Limited. Mr. Ashok Gupta is a Bachelor of Science and enriched with an experience of more than 33 years in Industrial and Commercial activities. He commenced business in the year 1974 by setting up a unit under the name and style of Shyam Industries to manufacture pilfer proof Aluminum caps mainly used by liquor industry.

Mr. Ashok Gupta has traveled widely and has attended many prestigious seminars and exhibitions in India and abroad including Inter Pack and Metpack Dusserdolf, Germany, Pet Exhibition- Munich. He also participated as a Guest Speaker on the subject "The Growing Trends of Pet Industry in Asia Pacific Market" organized in Germany by PET PLANET, one of the Worlds's most read PET magazines. He also attended textile exhibition in Singapore held in October 2005. Mr. Ashok Gupta looks after the day-to-day operations of the Company since its inception. He is a founder promoter and Managing Director of the Company.

### Mr. Adit Gupta

Aged about 32 years is the son of Shri Ashok Gupta. He has completed his B.Sc. in Chemical Engineering stream from Virginia, USA and MBA (Finance) from Boston, USA. Mr. Adit Gupta has been involved in business development and promotion function of AMD Industries Ltd. since 1999. In the year 1999 he underwent a training course at **Sacmi, Italy** to get first hand experience of beverage packaging trends and know-how in plastics and crowns manufacturing. He has joined the Board of AMD Industries Limited on 14-11-2005 as the Director of the Company & further subsequently appointed as Whole Time Director w.e.f14-06-2006

Mr.Adit Gupta was actively involved as a team leader for implementation of Company's expansion and diversification projects of PET and Plastic closures in the year 2002 and 2003. He later went to Boston for his MBA degree course and during that MBA program he attended Kortec Seminar. Kortec is a leading technology company in Barrier PET Preforms for Beer operations. He is one of the promoter directors of the company and looks after business development function of the company.

### Mr. Mahipal Ahluwalia

Mr. Mahipal Ahluwalia is a Lawyer and having more than 33 years of experience in handling Legal cases both in High Court as well as in Supreme Court. He is Non-Executive Independent Director of the company.

### Mr. Seshadri Ratnam

Mr. Seshadri Ratnam is a B.Sc. (Hons) (Physics) and FCA from the Institute of Chartered Accountants of England & Wales, London, U.K. He has over 38 years of experience in the field of Corporate Laws, Finance and Taxation. He has also been involved in financial consultancies relating to fund raising through GDRs, IPOs and also through agencies like ADB, World Bank etc. He was Director Finance of Uttaranchal Jal Vidyut Nigam Limited. He has also worked in the capacity of Director Finance of Bharti Telecom.

### Mr. Prabhat Krishna

1.

b.

e.

Mr. Prabhat Krishna aged about 63 years, Mr. Prabhat Krishna is a retired banker from State Bank of India. He is B. Tech (Chem) from IIT, New Delhi. He started his career with a Chemical Consultancy firm. He joined SBI as Probationary Officer in 1973. He kept on moving on different position within the Bank and handled Corporate Account with a minimum limit of Rs.50 Crores & above. Mr. Prabhat Krishna worked with the Bank for 35 years and retired in November 2007.\*

### 8. Means of Communication

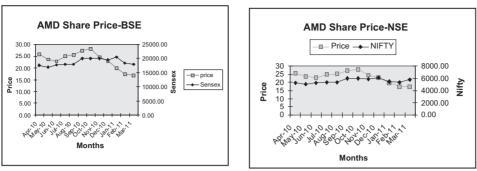
- I. In terms of requirements of Clause 41 of the Listing Agreement the Quarterly/Annual Financial Results of the Company are being published in newspapers and are also being displayed on the Website of the Company i.e. <u>www.amdindustries.com</u>.
- ii. The Quarterly/Annual Financial Results of the Company are being published normally in the following newspapers:
- 1. Business Standard, Delhi

### 9. General Shareholders Information

- a. Annual General Meeting details:-
  - Date : 23<sup>rd</sup> September, 2011
  - 2. Time : 10:30 A.M.
  - 3. Venue : Daffodils Hotels, Tania Farms Complex, Chattarpur
    - Mandir Road, Satbari Village, New Delhi-110030.
  - Financial Year : 2010-2011 (ended on 31<sup>e</sup> March 2011).
- c. Book Closure Date: 19th September, 2011 to 23rd September, 2011 (Both days-inclusive).
- d. Shares of Company are listed on:
  - a. National Stock Exchange (NSE) and
  - b. Bombay Stock Exchange (BSE)
  - Stock Code: 532828-BSE
    - AMDIND-NSF
- f. The monthly high and low stock price during the financial year 2010-11 is under.

	BSE Price		NSE Price	
Month	High Price (in Rs.)	Low Price (in Rs.)	High Price (in Rs.)	Low Price (in Rs.)
Apr-10	28.20	23.10	25.20	23.15
May-10	26.00	22.35	25.80	20.10
Jun-10	23.90	22.25	24.40	21.30
Jul-10	27.15	22.80	27.30	22.80
Aug-10	28.90	25.05	28.60	24.80
Sep-10	29.00	25.50	28.90	25.50
Oct-10	31.60	26.80	31.40	27.00
Nov-10	28.95	23.35	28.85	23.50
Dec-10	25.65	22.25	25.75	22.50
Jan-11	24.65	19.80	28.20	19.85
Feb-11	20.70	15.50	20.65	15.60
Mar-11	17.50	15.50	17.75	15.50

a. Comparison of share of Company with indices



### h. Registrar and Share Transfer Agent:

Bigshare Services Private Limited E-2/3, Ansa Industrial Estate, Saki Naka Mumbai-400072 Phone #91-22-28470652 Fax #91-22-28525207.

### i. Share Transfer System:

Company's shares are being transferable both in Demat & Physical mode. The transfers of shares in case of dematerialised form are being conduced through Depository Participants (DP). For the transfer of physical shares Company's Registrar at above mentioned address is to be contacted. Further to expedite the process of transfer of physical shares, the Company has authorized the Officials of the Company in compliance with Clause 49 of the Listing Agreement.

### j. Distribution of share holding (as on 31- March 2011)

S.No.	Range	Total Holders	% of Total Holders	Total Holding	% of Total Capital
1	1-500	11635	84.96	1783033	9.30
2	501-1000	1111	8.11	945005	4.93
3	1001-2000	499	3.64	781085	4.07
4	2001-3000	161	1.18	412717	2.15
5	3001-4000	65	0.47	233401	1.22
6	4001-5000	61	0.44	289411	1.51
7	5001-10000	85	0.62	597557	3.12
8	10001 -9999999999	77	0.56	14124540	73.69
	Total	13694	100.00	19166749	100.00

### k. Statement showing Shareholding Pattern as on 31<sup>st</sup> March 2011

Category Code	Category of Shareholder	Total No. of Shares	Total % Shareholding
Α	Shareholding of Promoter and promoter group		
1.	Indian	11479969	59.89
2.	Foreign	0.00	0.00
	Total (A)	11479969	59.89
В	Public Shareholdings		
1.	Institutions	0.00	0.00
2.	Non - Institutions	7686780	40.11
	Total (B)	7686780	40.11
С	Shares held by custodians and against which	0.00	0.00
	Depository Receipts have been issued		
	Grand Total (A+B+C)	19,166,749	100.00

### I. Dematerialization and liquidity of share (as on 31<sup>st</sup> March 2011)

As on 31  $^{\rm st}$  March, 2011  $\,$  99.53%  $\,$  shares of the Company were held in dematerialized form.

None of the shares of the Company are Locked-in.

### m. Plant Locations.

S. No.	Plant Location	Product
1	C-4 & 5, Site No. 3, Meerut Road Indl. Area, Ghaziabad, U.P. 201001.	CSD Closures and PET Preforms
2	SP- 32 RIICO Industrial Area, Neemrana, (Rajasthan)	Crown Caps, CSD Closures and PET Preforms

### n. Address for correspondence:

### AMD Industries Limited

### 18, First Floor, Pusa Road,

Karol Bagh, New Delhi 110005 E-mail:amdgroup@amdindustries.com.

Place : New Delhi Date : 27<sup>th</sup> May 2011 For and on behalf of Board of Directors of AMD Industries Ltd.

> Ashok Gupta Managing Director

7 // 28th Annual Report 2010-2011

MD