

# Financial Highlights - Siemens Limited

(₹ in Million)

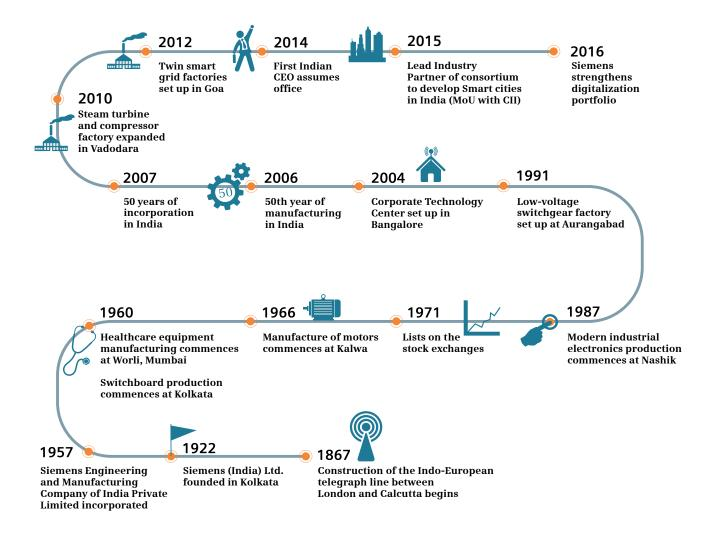
| Orders received 121,199 Income, Profit and Dividend Revenue from operations 108,089 Profit Before depreciation, interest, exceptional items and tax (PBDIET) Depreciation 2,269 Interest 59 Profit before exceptional items and tax (PBET) 9,049 Exceptional Items 29,929 Profit Before Tax (PBT) 38,97 | 9 105,124<br>1 11,340<br>4 2,156<br>9 73<br>3 9,136<br>3 7,828<br>1 16,964 | 103,238<br>106,783<br>6,982<br>2,291<br>82<br>4,609<br>3,827<br>8,436 | 109,573<br>113,526<br>4,552<br>2,502<br>189<br>1,861<br>325 | 102,351<br>129,199<br>8689<br>2,010<br>270<br>6,409 |
|---|--|---|---|---|
| Revenue from operations  Profit Before depreciation, interest, exceptional items and tax (PBDIET)  Depreciation  Interest  Profit before exceptional items and tax (PBET)  Exceptional Items  108,089  11,37  2,269  9,049  29,92   | 1 11,340<br>4 2,156<br>73<br>8 9,136<br>3 7,828<br>1 16,964                | 6,982<br>2,291<br>82<br>4,609<br>3,827                                | 4,552<br>2,502<br>189<br>1,861                              | 8689<br>2,010<br>270                                |
| Profit Before depreciation, interest, exceptional items and tax (PBDIET)  Depreciation 2,26  Interest 55  Profit before exceptional items and tax (PBET) 9,04  Exceptional Items 29,92  | 1 11,340<br>4 2,156<br>73<br>8 9,136<br>3 7,828<br>1 16,964                | 6,982<br>2,291<br>82<br>4,609<br>3,827                                | 4,552<br>2,502<br>189<br>1,861                              | 8689<br>2,010<br>270                                |
| exceptional items and tax (PBDIET)  Depreciation 2,26  Interest 5  Profit before exceptional items and tax (PBET) 9,04  Exceptional Items 29,92   | 2,156<br>73<br>9,136<br>3,7,828<br>1,16,964                                | 2,291<br>82<br>4,609<br>3,827   | 2,502<br>189<br>1,861                                       | 2,010<br>270  |
| Interest 50 Profit before exceptional items and tax (PBET) 9,040 Exceptional Items 29,920   | 73<br>3 9,136<br>3 7,828<br>1 16,964                                       | 82<br>4,609<br>3,827  | 189<br>1,861  | 270   |
| Profit before exceptional items and tax (PBET) 9,04. Exceptional Items 29,92.   | 9,136<br>7,828<br>1 16,964   | 4,609<br>3,827  | 1,861   |   |
| Exceptional Items 29,92   | 7,828<br>1 16,964  | 3,827   |   | 6,409   |
|   | 16,964   |   | 325   |   |
| Profit Before Tax (PBT) 38.97   |  | 8,436   |   | (1,200)   |
|   | 5,131  |   | 2,186   | 5,209   |
| Tax 10,09   |  | 2,404   | 246   | 1,777   |
| Profit After Tax (PAT) 28,88  | 11,833   | 6,032   | 1,940   | 3,432   |
| Interim dividend - % 1,3759   | 6 -  | -   | -   | -   |
| Interim dividend - ₹ Per Share 27.  | 5 -  | -   | -   | -   |
| Dividend - % 300%   | 6 500%   | 300%  | 250%  | 300%  |
| Dividend - ₹ Per Share  | 5 10   | 6   | 5   | 6   |
| Share Capital, Assets and Book Value  |  |   |   |   |
| Share Capital 71.   | 2 712  | 712   | 712   | 681   |
| Share capital suspense account  | -   -  | -   | -   | 23  |
| Reserves & Surplus 65,10  | 50,554   | 43,044  | 39,591  | 38,922  |
| Net Worth (Shareholders' Fund) 65,81  | 51,266   | 43,756  | 40,303  | 39,626  |
| Loans   | -   -  | -   | -   | -   |
| Total Capital Employed 65,81  | 51,266   | 43,756  | 40,303  | 39,626  |
| Capital Represented by:   |  |   |   |   |
| Fixed Assets 12,74  | 7 13,854   | 13,965  | 14,678  | 14,972  |
| Investments 55  | 550  | -   | -   | -   |
| Net Current Assets & Other Assets 52,52   | 36,862   | 29,791  | 25,626  | 24,654  |
| Net Assets 65,81  | 51,266   | 43,756  | 40,303  | 39,626  |
| Book Value - ₹ 184.8.   | 143.96   | 122.87  | 113.17  | 112.56  |
| Returns   |  |   |   |   |
| On Revenue from operations (PBET) - % 8.3   | 7 8.69   | 4.32  | 1.64  | 4.96  |
| On Capital Employed (PBIT) - % 59.2   | 33.23  | 19.47   | 5.89  | 13.83   |
| On Shareholders Fund (PAT) - % 43.8   | 3 23.08  | 13.79   | 4.81  | 8.66  |
| Per Share (PAT) - ₹ 81.   | 33.23  | 16.94   | 5.45  | 9.75  |

# Contents

| About Siemens Ltd  | i-vi |
|--|------|
| Board of Directors   | vii  |
| Chairman's Statement   | 3    |
| Notice   | 5    |
| Directors' Report  | 14   |
| Annexure I - Form AOC – 1  | 20   |
| Annexure II - Conservation of Energy, etc.                       | 21   |
| Annexure III - Management's Discussion & Analysis                | 24   |
| Annexure IV - Corporate Governance Report                        | 28   |
| Annexure V - General Shareholder Information                     | 42   |
| Annexure VI - Corporate Social Responsibility Report             | 50   |
| Annexure VII - Statement of Disclosure of Remuneration           | 55   |
| Annexure VIII - Extract of Annual Return                         | 56   |
| Annexure IX - Form AOC - 2                                       | 65   |
| Annexure X - Particulars of Loans, Guarantees or Investments     | 66   |
| Annexure XI - Secretarial Audit Report                           | 67   |
| Business Responsibility Report - Abstract                        | 69   |
| Independent Auditor's Report - Standalone Financial Statements   | 71   |
| Standalone Financial Statements                                  | 76   |
| Independent Auditor's Report - Consolidated Financial Statements | 122  |
| Consolidated Financial Statements                                | 126  |
| Attendance Slip and Proxy Form                                   | 171  |

# Enduring partnership since 1867

Siemens has partnered India – from setting up the Indo-European telegraph line in 1867



Siemens offers integrated solutions for India's sustainable future - efficient manufacturing, integrated automation, intelligent infrastructure, complete mobility and sustainable energy.

i

### Our customeroriented Division setup



**Corporate Core and Corporate Services** 

**Executive Management** 



#### **Digital Factory Division**

offers software products and automation technologies for industrial applications covering the entire life cycle, from product design and production to after-sales service for discrete manufacturing industries such as automotive. F&B

#### Our products and solutions

- Automation systems
- Industrial control
- Industrial communication
- LV and MV Drives
- Geared motors
- Motion control
- CNC solutions
- Low voltage switchgear for switching, protection and control
- PLM software and services



### Process Industries and Drives

offers a comprehensive portfolio for industrial application and solutions in the field of automation and drives for process industries such as cement and steel

#### Our products and solutions

- Process automation
- Integrated Drive Systems (IDS)
- Sensor systems
- Plant engineering software
- LV motors (upto frame size 560)
- MV motors (upto frame size 630)
- Traction motors
- Mechanical drives
- Windmill generators (≤ 1875 MW)
- Gear boxes



### **Building Technologies Division**

provides solutions for safe, secure and energy-efficient infrastructure and buildings

#### Our products and solutions

- Building automation systems
- HVAC products
- Building control
- Security systems
- Fire safety systems
- Energy efficiency systems
- Total Building Solutions
- Integrated systems and solutions for specific markets and industries such as data centers, utilities, airports, hospitals and hotels



#### Power and Gas Division

offers products and solutions for reliable, efficient and clean power generation from fossil fuels and for oil & gas applications

#### Our products and solutions

- Gas turbines (≤ 400 MW)
- Steam turbines (≤ 1900 MW)
- Generators (≤ 2235 MVA)
- Condensers
- Turbo compressors
- Instrumentation and control
- Electrical balance of plant
- Integrated power plant solutions
- Energy solutions : Power block, Power island, complete lumpsum turnkey power plants on EPC basis



### **Energy Management Division**

is a supplier of products, solutions and services for the transmission and distribution of electrical energy

#### Our products and solutions

- Power transformers (≤750 MVA)
- Shunt reactors (≤ 125 MVAr)
- Protection relays and devices
- AIS upto 800 kV
- GIS upto 800 kV
- Circuit breakers (≤ 800 kV)
- Disconnectors (≤ 765 kV)
- Instrument transformers
- Control and relay panel (≤ 765 kV)
- LV /MV switchboards (≤ 40 kV)



#### **Mobility Division**

supplies solutions for passenger and freight transportation, including rail vehicles, rail automation and rail electrification systems

#### Our products and solutions


- Propulsion systems
- Inverters
- Rail Signaling
- Rail electrification
- Rail automation
- Intelligent Traffic Management
- Light Rail
- Metro Rail
- Passenger coaches

# We make in India: State-of-the-art factories

We make real what matters, by setting the benchmark in the way we electrify, automate and digitalize the world around us. Ingenuity drives us and what we create is yours. Together we deliver.









Smart data and analytics



Cloud technologies





Connectivity and Web-of-systems



Cyber-Security

# Siemens Digitalization

Improved productivity & time-to-market

Higher flexibility & resilience

Increased availability & efficiency

Design & engineering



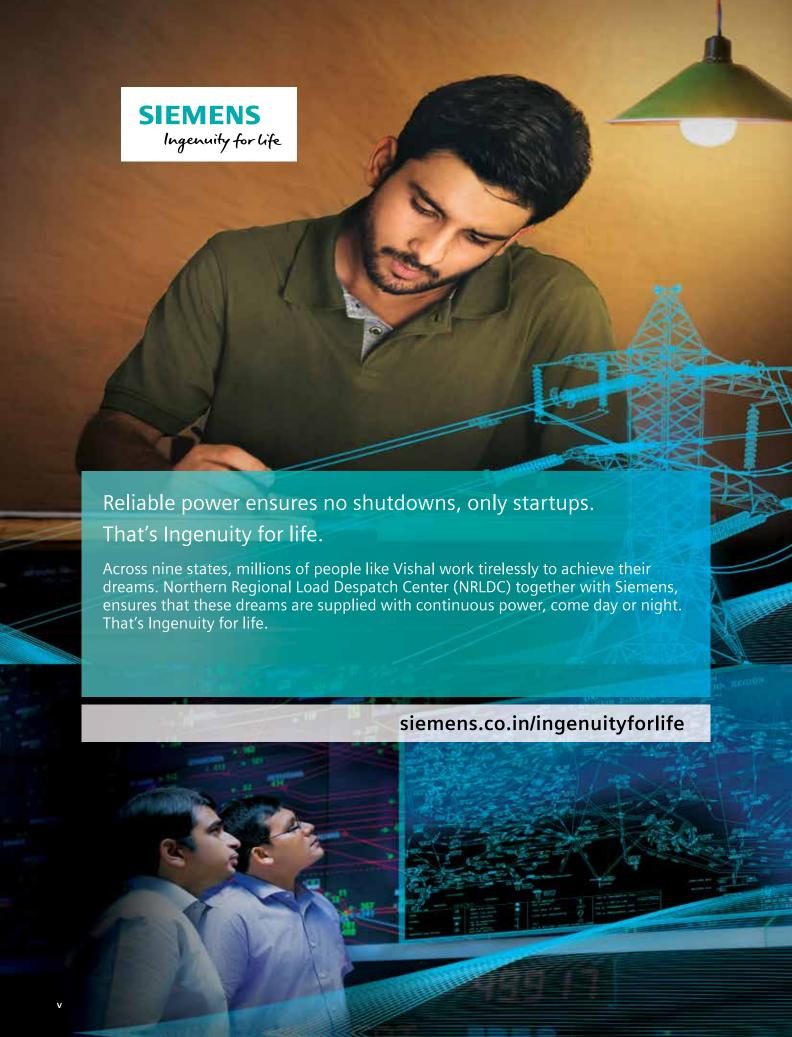
Automation & operation



Maintenance & services



Combining the virtual & physical world ... ... across entire customer value chains





## **Board of Directors**



Deepak S Parekh



Darius C. Shroff Independent Director



Yezdi H. Malegam Independent Director



Keki B. Dadiseth Independent Director



Joe Kaeser Director



**Dr. Roland Busch** Special Director (Nominee of Siemens Aktiengesellschaft, Germany)



Mariel von Schumann Director



Johannes Apitzsch Director



**Sunil Mathur** Managing Director and Chief Executive Officer



Christian Rummel Executive Director and Chief Financial Officer

# Management



**Dominik Hofmann** Head, Power & Gas



Harald Griem Head, Energy Management



**Devidas Kulkarni** Head, Building Technologies



Tilak Raj Seth Head, Mobility



Ashish Bhat Head, Digital Factory



Bhaskar Mandal Head, Process Industries and Drives